Free the Animals Game





MATERIALS for each player:

- Free the Animals Game Mat
- 2 dice
- 6 markers (animals)
- Free the Animals Recording Sheet (optional)

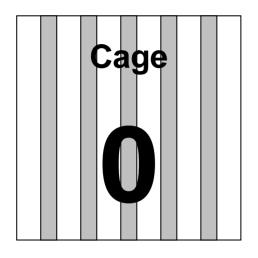
DIRECTIONS:


- Players place their markers (animals) in any of the 6 cages. They may have more than one animal in any cage.
- Players use the Recording Sheet to record how many animals they placed in each cage.
- Player A rolls two dice and finds the difference of the numbers. Player A frees one animal from that number cage, if there is an animal in the cage. (For example, if Player A tosses a 6 and a 2, the difference is 4. Player A would free one animal from Cage #4, if there is an animal in that cage.)
- Player B rolls two dice and finds the difference of the numbers. Player B frees one animal from that number cage, if there is an animal in the cage.
- Play continues until one player frees all of his/her animals. This player is the winner.
- Players check the winner on the Recording Sheet.

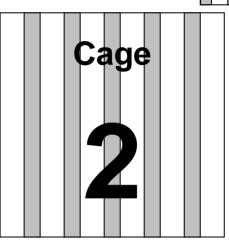
Free the Animals Game

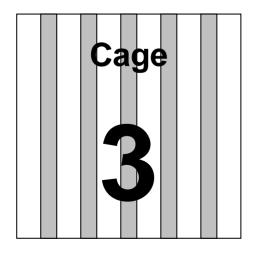

















Free the Animals Game - 2





